
Hot Water Calorifier

Indirect Cylinder, Glass Lined Steel 250, 350, 500 & 800 Litre



Working towards a cleaner future



Introduction

The Potterton Commercial glass-lined Calorifier is available in 250L, 350L, 500L & 800L units. All units can be installed in single or in modular arrangements of up to 4 units, to satisfy the needs of an individual dwelling or collective buildings such as hotels, retirement homes, hospitals, sports facilities, office blocks etc, up to 200 dwellings or equivalent.

The Calorifier has been designed to allow for ease of transportation and installation, with purpose made crating and compact dimensions. The Calorifier is glass-lined (enamelled) which is a very hygienic coating resistant to corrosion

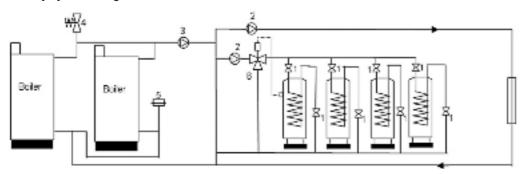
and scale, and allows operation with hard or chlorinated water.

A magnesium anode provides additional cathodic protection and can easily be checked and replaced. The Calorifier is available in two options: Vented which includes three way vent valve or Unvented which includes pressure reducing, non return and P&T valves plus expansion vessel.

Modular options of upto 4 units are also available, please refer to the O&M Manual for further information.

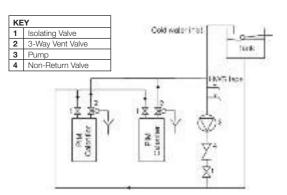
Calorifier Technical Details

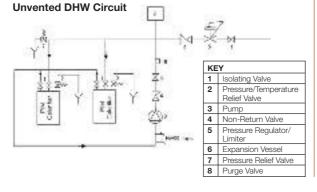
Primary System Design



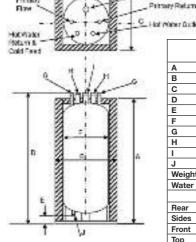
KEY				
1	Isolating Valve			
2	Heating Pump			
3	Recycling Pump			
4	Pressure Relief Valve			
5	Expansion Vessel			
6	3-Way Motorised Valve			

Vented HWS Circuit





Dimensions



mmmm

	Tank Sizes (Dimensions in mm)				
	250L	350L	500L	800L	
Α	1367	1777	1777	1777	
В	707	707	807	807	
С	705	705	805	1005	
D	1425	1835	1835	1835	
E	172	172	172	172	
F	603	603	702	900	
G	1"	1"	1"	1"	
Н	1¼"	11/4"	1¼"	11/4"	
I	3/4	1"	1¼"	1½"	
J	1¼"	11/4"	1¼"	11/4"	
Weight (kg)	170	233	286	390	
Water L	250	350	500	800	
Recommended Clearances					
Rear	ear 600mm				
Sides	400mm				
Front	1000mm				
Тор	600mm				

Note:

Pressure Temperature

G = primary Feed

H = Secondary Feed

I = Pressure/Temprature relief valve

J = Drain

Maximum working pressure 10 Bar

All descriptions and illustrations contained within this leaflet have been carefully prepared, but we reserve the right to make changes and improvements in our products which may affect the accuracy of the information in this leaflet.

PART OF BDR THERMEA

Baxi Commercial Division
Wood Lane, Erdington,
Birmingham B24 9QP
Email: potterton.commercial@baxigroup.com
www.pottertoncommercial.co.uk

Sales:

0845 070 1056

Technical: 0845 070 1057



